


PT-DLJ-B-4I-10W-5CCT

4" LED Baffle Recessed Downlight with Junction Box and 5CCT

| | | | 5 | |
|--|--------------------------------------|---------------------|-------|------------|
| Catalog Number: | Project Name: | Note: | Date: | Туре: |
| | | | BAF | FLE FINISH |
| Portor's recessed downlight with integrated ju quick and easy. No recessed housing or juncti featuring color selectable technology that lets 3000K, 3500K, 4000K, or 5000K. | on box required. Available in 4" and | SELECTOR► TR SSM | 2 | £ |
| Ideal use for residential housings, high-rise co | | | | |

universities/campuses, shopping centers and hospitality.

CCT SELECTOR



| NOMINAL WATTAGE | DELIVERED LUMENS | EFFICACY | |
|-----------------|-------------------------|---------------|--|
| 10W | 689 LM @ 2700K | up to 82 lm/W | |
| | 753 LM @ 3000K | | |
| | 837 LM @ 3500K | | |
| | 820 LM @ 4000K | | |
| | 794 LM @ 5000K | | |
| | Actual lumens may vary. | | |

120V

60 Hz

2700K | 3000K | 3500K | 4000K | 5000K

Suitable for wet locations

-4°F ~ 113°F (-20°C ~ 45°C)

Triac dimming

5 year limited

90

100°

>0.9

TECHNICAL SPECIFICATION

POWER FREQUENCY

VOLTAGE

CRI

CCT

BEAM ANGLE

IP RATING

DIMMABLE

WARRANTY

POWER FACTOR

OPERATING TEMP.

CONSTRUCTION

PC driver housing and aluminum baffle trim with architectural white finish. Standard gasket included to ensure proper seal.

ELECTRICAL

Luminaire is built with the highest quality 120V drivers, ensuring energy efficiency.

ENERGY SAVINGS

80% more energy savings than traditional lamps. Low heat production requires less air-conditioning requirements, further increasing energy cost savings.

DIMMING

Triac dimmable down to 5%. Compatible with most major brands of dimmers.

LISTING

ETL Listed, FCC, RoHS, CE & Energy Star Listed



ORDERING SAMPLE: PT-DLJ-B-4I-10W-5CCT

| Series | Style | Aperture | Wattage | CCT (Selectable) | Finished | *Options/Accessories | |
|--------------------------------|------------|-----------------|---------|--|------------|------------------------------------|--|
| PT-DLJ | B (Baffle) | 4 I (4") | 10W | 5CCT | White | EM Battery | Mounting |
| Downlight with Junction Box | | | | (2700K / 3000K / 3500K / 4000K / 5000K) | (Standard) | Blank (no EM) PT-EMG-25W | Blank (no option) UNI-DLS RP-DLS-41 |

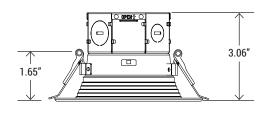


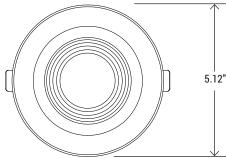


PT-DLJ-B-4I-10W-5CCT

4" LED Baffle Recessed Downlight with Junction Box and 5CCT



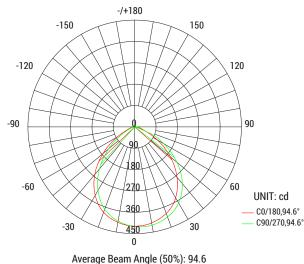






PT-EMG-25W Universal Voltage LED Emergency Back-up Driver

PHOTOMETRY For complete IES files, please visit our website.



COMPATIBLE DIMMERS

| LUTRON | LEVITON |
|------------------------------------|---------|
| • TG-600PR-WH | • 6672 |
| • S-600PR-WH | • 6674 |
| CTCL-153PDH-WH | • DSL06 |
| SCL-153PH-WH | PD-6WCL |
| • GT-600P | |
| DVCL-153P | |
| TGCL-153PH-LA | |
| • SLV-600P-AL | |
| • DV-600PR-WH | |
| • RNL06 | |
| MSCL-OP153M | |
| • IPL06 | |
| • MACL-153M//MA-R | |

5 ()

۳R

WWW

www.portorlighting.com