



PT-DLS2-S-6I-12W-5CCT

6" Square LED Slim Recessed Downlight with Multiple CCT

Project Name:

Notes:

Date:


Type:

No can or housing needed! Install directly into ceilings with 2" clearance. Portor's slim square profile residential downlights are taking the market by storm! Available in 6" and featuring color tunable technology that lets the user choose between 2700K, 3000K, 3500K, 4000K, or 5000K.

Ideal for soffits, drop ceilings, closets, attics, hallways, bathrooms, kitchens, basements, entry ways, porches (covered ceiling only), garages, stairwells, corridors, nursing/retirement homes, condos, elevators, apartments, and any other small areas with limited space.



TUNABLE 5-1 CCT SELECTOR



Easily flip the switch for desired CCT. It's that simple!

FEATURES

- Edge-lit technology, with no glare or dark spots
- Instant-on
- · Ultra slim design, 1" thickness
- Integrated LED fixtures
- LED technology fits anywhere you need general light source
- IC rated for direct contact with insulation
- Perfect solution where joists or duct work would normally prevent recessed installation
- Damp location rated for soffit applications
- Install J-Box in ceiling beam, and insert light right into drywall opening

DIMMING

Triac dimmable down to 100%-10%. Compatible with most major brands of dimmers.

LISTING

ETL Listed, FCC, RoHS, CE & Energy Star Listed











WATTAGE	DELIVERED LUMENS	EFFICACY	
12W	921 @ 2700K	74 lm/W	
	956 @ 3000K	80 lm/W	
	979 @ 3500K	85 lm/W	
	979 @ 4000K	85 lm/W	
	1163 @ 5000K	84 lm/W	

TECHNICAL SPECIFICATION

WATTAGE	12W
VOLTAGE	120V
POWER FREQUENCY	50/60 Hz
CCT	2700K/3000K/3500K/4000K/5000K
CRI	90
BEAM ANGLE	100°
RATING	Suitable for damp locations
DIMMABLE	Triac dimming
POWER FACTOR	>0.9
WARRANTY	5 year limited

MODEL NUMBER(S)						
MODEL#	WATTS	LUMENS	LM/WATT	CCT	CRI	VOLTAGE
PT-DLS2-S-6I-12W-5CCT	12W	1163 (at 5000K)	84	2700K/3000K/3500K/ 4000K/5000K	90	120V

www.portorlighting.com






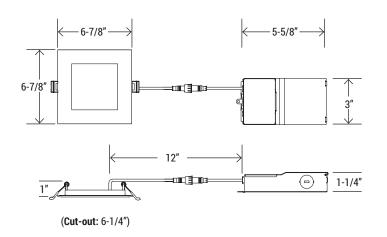
PT-DLS2-S-6I-12W-5CCT

6" Square LED Slim Recessed Downlight with Multiple CCT

Project Name: Notes: Date: Type:



DIMENSION



MOUNTING OPTIONS



UNI-DLS 4"/6" Universal Slim LED Housing for New Construction



RP-DLS-6I 6" Slim LED Rough plate

COMPATIBLE DIMMERS

LUTRON*	LEVITON*	LEGRAND
• CT-600P	• RNL06	• ADTP70TU
• DVLC-153P	• 6672	
MSCL-OP153M	• 6674	
• PD-6WCL	• IPL06	
MACL-153M/MA-R	• DLS06	
• TG-600PR-WH	• SELV-300P-WH	
• S-600PR-WH	• VP106-1LZ	
• CTCL-153PDH-WH		
• TGCL-153PH-LA		
• SLV-600P-AL		
• DV-600PR-WH		
• SCL-153PH-WH		

www.portorlighting.com