

PT-AL2-300-3P Series

Area/Site Luminaire with Wattage Selector

Catalog Number: Project Name: Note: Date: Type:

Portor's second generation AL2 Area Light White Series is highly energy efficient and provides advanced optical control. The ultra slim profile delivers enhanced performance for general area lighting applications. The robust die-cast housing provides excellent thermal management for longer life and can withstand everyday harsh outdoor environments.

Ideal use for parking lots, car dealerships, roadways, walkways, school campuses, shopping centers and industrial areas

WATTAGE S E L E C T O R

NOT FOR USE AS AN UP LIGHT

CONSTRUCTION

Die-cast aluminum body combined with state of the art heat dissipation. Waterproof, built rugged for outdoor harsh conditions.

ELECTRICAL

Built with the highest quality, long lasting Universal Voltage driver 100V-27V (347V-480V optional), and water resistant LED chips.

OPTICAL SYSTEM

Comes standard with Type III optics designed to reduce glare and improve light distribution through precision formed lens optics. Type V is available.

MOUNTING

Multiple mounting options available: Slipfitter, square-pole mount, round-pole mount, u-bracket and trunnion mount.

SENSOR READY

Photocell and motion sensor available.

DIMMING

1-10V dimmable

ENERGY SAVINGS

Over 70% energy savings than traditional fixtures, low heat productions requires less maintenance and operation cost.

LISTING

UL Listed, DLC Premium Listed, RoHS, IP65 rated

WARRANTY

5 year Limited Warranty, Rated for 50,000 hours.

| WATTAGE | DELIVERED LUMENS | EFFICACY |
|---------|------------------|----------|
| 200W | 29,757 | 148 lm/W |
| 240W | 35,511 | 147 lm/W |
| 300W | 45,353 | 148 lm/W |

TECHNICAL SPECIFICATION

| CCT | 5000K |
|---------------------|---|
| CRI | 70+ |
| DIMMABLE | 1-10V dimming |
| DISTRIBUTION | Type III (Standard), Type IV & V (Optional) |
| VOLTAGE | 100V-277V (347V-480V optional) |
| SENSOR | Photocell and motion sensor capable |
| POWER FREQUENCY | 50/60 Hz |
| POWER FACTOR | >0.9 |
| THD | ≤15% |
| WORKING TEMPERATURE | -40°F ~ 122°F |
| IP RATING | IP65 Wet Location |
| WARRANTY | 5 year limited |











ORDERING SAMPLE: PT-AL2-300-3P-50K-W

| Series | Wattage | CCT | Finish | Distribution | *Mounting (Not included) | | | *Accessories/0 | Options |
|--|--------------------------|--------------------|------------------|--------------------------|---|---|-------------|--------------------------------------|--------------------------------|
| PT-AL2 | 300-3P | 50K (5000K) | Blank (Bronze) | Blank (Type III) | Bronze | White | Photocell | Sensor | Shield |
| Second Generation Area Light Series | (200W/ 240W/ 300W) | , , | W (White) | T4 (Type IV) T5 (Type V) | SF-AL2 SPM-AL2 SAM-AL2 TM-AL2 UB-AL2-2037 | SF-AL2-W SPM-AL2-W SAM-AL2-W TM-AL2-W UB-AL2-2037-W | PC PC-HV | MS-UNI-MW RC-UNI-MW (Required) | SHD-AL2-2037 SHD-AL2-2037-W |

*Sold separate

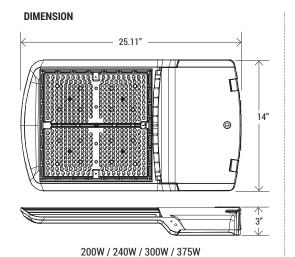




PT-AL2-300-3P Series

Area/Site Luminaire with Wattage Selector

Note: Date: Type: Catalog Number: Project Name:



PHOTOCELL OPTION





PC-HV Photocell (480V)

SHIELD OPTION



SHD-AL2-2037 SHD-AL2-2037-W (200W/240W/300W)

Shield for AL Series

SENSOR OPTION



MS-UNI-MW Universal Microwave Motion Sensor



Remote Control (Required)

*MOUNTING OPTION (SOLD SEPARATELY)



SF-AL2 (-W) Slipfitter



SPM-AL2 (-W) Adjustable Mount For Square/Round Pole



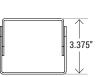
SAM-AL2 (-W) Straight Arm Mount for Square Pole

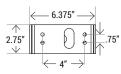


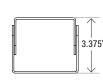
TM-AL2 (-W) Trunnion Mount

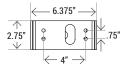


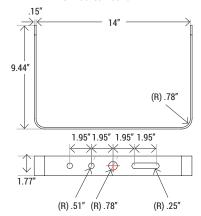
UB-AL2-2037 (-W) **U-Bracket Mount**

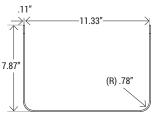


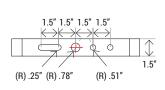




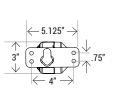


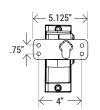




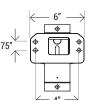












ELECTRICAL LOAD

| WATTAGE | 120V | 208V | 240V | 277V | 347V | 480V |
|---------|----------|----------|----------|----------|----------|----------|
| 200W | 1.68 Amp | 0.96 Amp | 0.83 Amp | 0.72 Amp | 0.57 Amp | 0.42 Amp |
| 240W | 2.0 Amp | 1.15 Amp | 1.00 Amp | 0.87 Amp | 0.69 Amp | 0.50 Amp |
| 300W | 2.5 Amp | 1.44 Amp | 1.25 Amp | 1.08 Amp | 0.86 Amp | 0.62 Amp |

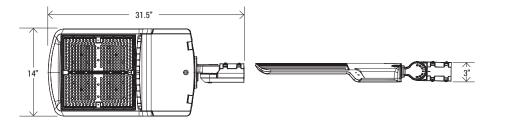


PT-AL2-300-3P Series

Area/Site Luminaire with Wattage Selector

| Catalog Number: | Project Name: | Note: | Date: | Type: |
|-----------------|---------------|-------|-------|-------|
| | | | | |

PT-AL2-300-3P-50K-W



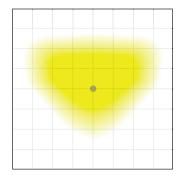
| EP | A | 0.8 ft ² |
|-----|------------|---------------------|
| Ne | t Weight | 17.42 lbs |
| Gr | oss Weight | 20.72 lbs |
| Dii | mension | 14" x 31.5" x 3" |

| В | U | G |
|---|---|---|
| 4 | 0 | 4 |

*WITH SLIPFITTER MOUNTING

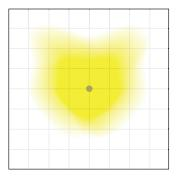
| CONFIGURATION | 1 | 2 @ 180° | 2 @ 90° | 3 @ 90° | 3 @ 120° | 4 @ 90° |
|---------------|---------------------|---------------------|---------------------|---------------------|---------------------|---------------------|
| EPA | 0.8 ft ² | 1.6 ft ² | 1.2 ft ² | 2.0 ft ² | 1.7 ft ² | 2.3 ft ² |
| Net Weight | 17.42 lbs | 34.84 lbs | 34.84 lbs | 52.26 lbs | 52.26 lbs | 69.68 lbs |

DISTRIBUTION



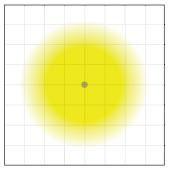
TYPE III

Type III distribution provides a wide, round pattern and yields an even light disbursement since the light projects outwards.



TYPE IV

Type IV has a preferred lateral width of 60° make it ideal for parking area and courtyard.



TYPF V

Type V provides central circular or square design pattern, equally across all angles from a central point.



PREMIUMI DLC LISTING

| CATALOG NUMBER | WATTAGE | DELIVERED LUMENS | EFFICACY | DLC PRODUCT ID | CLASSIFICATION |
|-------------------|---------|------------------|----------|----------------|----------------|
| PT-AL2-300-3P-50K | 200W | 29,757 | 148 lm/W | | |
| | 240W | 35,511 | 147 lm/W | S-NW2P7E | PREMIUM |
| | 300W | 45,353 | 147 lm/W | - | |