

Catalog Number:	Note:
Project Name:	Type:

INDUSTRIAL AND HIGH-COMMERCIAL LIGHTING MANUFACTURER

CLFL1 Series

Flood Light LED Luminaire

The CLFL series is IP65 rated and can be used indoors or outdoors, as it protects against water, dust, and vapor. Comes standard with surface mounting kit.

Ideal use for sports facilities, workshops, parking lots, warehouses, and a variety of other locations.



CONSTRUCTION

Excellent optical design, greatly improves the light utilization and evenness. The LED driver is mounted in direct contact with the casting to promote low operating temperature and long life. Aluminum cooling fin design for highly efficient heat dissipation.

ELECTRICAL

Luminaire is built with the highest quality 100-277VAC drivers.

OPTICAL SYSTEM

Designed to reduce glare and improve light distribution through precision formed lens optics.

MOUNTING

U-bracket mounting included.

ENERGY SAVINGS

Over 50% energy savings than traditionally fluorescent fixtures, low heat productions requires less maintenance and operation cost.

LISTING

ETL Listed, IP65 Rated, RoHS

WARRANTY

5 year Limited Warranty

PART NO.	DELIVERED LUMENS	EFFICACY
CLFL1-100W	17,000 @ 5000K	170 lm/W
CLFL1-200W	34,000 @ 5000K	170 lm/W
CLFL1-300W	51,000 @ 5000K	170 lm/W
CLFL1-400W*	68,000 @ 5000K	170 lm/W
CLFL1-600W*	102,000 @ 5000K	170 lm/W

*(special order required)

TECHNICAL SPECIFICATION

CCT	5000K (3000K, 4000K special order required)
CRI	70+
BEAM ANGLE	30°, 60°, 90°
VOLTAGE	100V-277V
POWER FREQUENCY	50/60 Hz
POWER FACTOR	>0.95
THD	≤20%
TEMPERATURE RATED	-40°F ~ 140°F
IP RATING	IP65
WARRANTY	5 year limited

ORDERING SAMPLE:

CLFL1 Series

CLFL1

Flood Light Series

100W

Wattage 100W

200W 300W

400W* 600W*

*(special order required)

50K CCT

50K - 5000K

(3000K, 4000K special order required)

90

Beam Angle

90 - 90° (Standard)

60 - 60°

30 - 30°

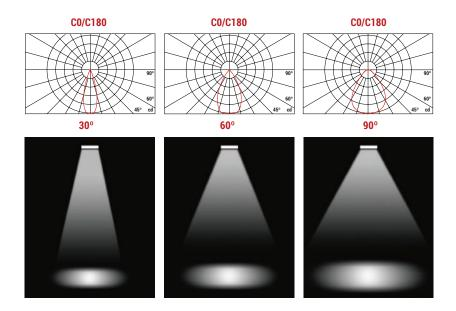




Catalog Number:	Note:
Project Name:	Type:

INDUSTRIAL AND HIGH-COMMERCIAL LIGHTING MANUFACTURER



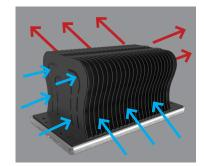




The U-bracket can be rotate up to 360°



The module holder can be rotate up to 90°



COOLING-FIN

Ultra-light weight, highly efficient heat-dissipation, multi-way air flow plus aluminum cooling-fin





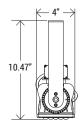
Catalog Number:	Note:
Project Name:	Type:

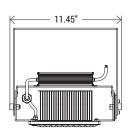
INDUSTRIAL AND HIGH-COMMERCIAL LIGHTING MANUFACTURER

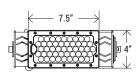
DIMENSIONS

CLFL1-100W





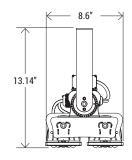





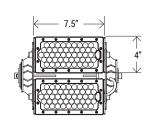
CLFL1 SERIES

CLFL1-200W



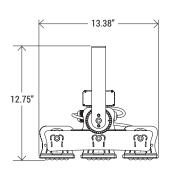





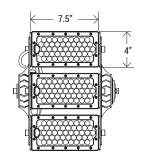


CLFL1-300W





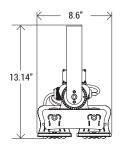


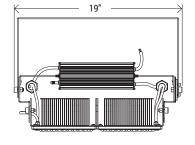


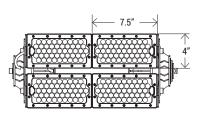
CLFL1-400W*





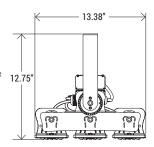


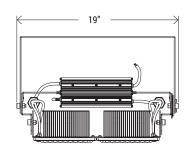


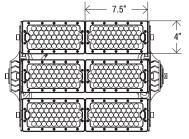


CLFL1-600W*









*(special order required)

