

PT-FLHO SERIES

High Output Floodlight with CCT and Wattage Selector

Catalog Number: Project Name: Note: Date: Type:

The FLHO - High Output flood light series combines energy efficiency and advance optical control. The slim profile delivers enhanced lighting performance. Robust housing can withstand harsh outdoor environments.

Available with knuckle mount or a u-bracket mount for convenient mounting option. Ideal use for facades, outdoor, signage, shopping centers, industrial areas and other outdoor places with spot lighting is needed.



CONSTRUCTION

Die-cast aluminum housing with excellent heat management equipped for long lasting durability. Weather-proof gasketed that is IP65 rated. Small slim profile make it versatile for various different application.

ELECTRICAL

Luminaire is built with the highest quality driver that is Universal Voltage (120-277V), uses long lasting, high-efficient LED packages.

OPTICAL SYSTEM

Clear tempered glass lens is designed to reduce glace and improve overall lightdistribution through precision formed lens optics.

ENERGY SAVINGS

Over 50% energy savings than traditionally fluorescent fixtures, low heat productions requires less maintenance and operation cost.

ISTING

UL Listed, DLC Premium Listed, FCC, RoHS, CE, IP65 rated.

WARRANTY

5 year Limited Warranty, Rated for 50,000 hours.











PART #	WATTAGE	DELIVERED LUMENS	EFFICACY	
	205W	32,906	169 lm/W	
PT-FLHO-MW	225W	36,028	169 lm/W	
	255W	39,869	160 lm/W	
PT-FLHO-HW	270W	43,425	169 lm/W	
	300W	47,121	166 lm/W	
	330W	52,144	164 lm/W	

Based on IES test results @ 4000K. Actual lumens may vary.

TECHNICAL SPECIFICATION

	·		
CRI	70+		
DIMMABLE	0-10V dimming		
VOLTAGE	120V-277V, 50/60 Hz / 277-480V		
SURGE PROTECTION(Optional)	L/N-PE: 10KV		
BEAM ANGLE	140° x 120°		
POWER FACTOR	>0.9		
THD	≤20%		
WORKING TEMPERATURE	-40°F - +113°F		
OPERATING HUMIDITY	20%-90% RH		
IP RATING	IP65 Wet Location		
WARRANTY	5 year limited		

	Manustin or (notineluded) D	L - 4 -
ORDERING SAMPLE:	-	

Series	Wattage	CCT	Voltage	Mounting (not included)	Photocell
PT-FLHO High Output Flood Light	MW (205W/225W/255W) HW (270W/300W/330W)	3CP (3000K/4000K/5000K)	blank (120-277V) HV (277-480V)	SF-AL2 SPM-AL2 SAM-AL2 TM-AL2 UB-FLHO-MW UB-FLHO-HW	PC PC-HV



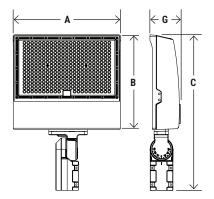


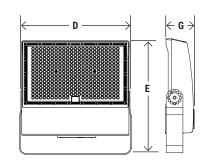
PT-FLHO SERIES

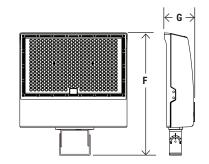
High Output Floodlight with CCT and Wattage Selector

Note: Date: Type: Catalog Number: Project Name:

DIMENSION







Slipfitter Mount

U-Bracket Mount

Yoke Mount

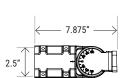
CATALOG NUMBER	A	В	С	D	E	F	G	EPA
PT-FLHO-MW-3CP	13.94"	12.6"	20.63"	14.57"	14.96"	18.15"	3.7"	1.4 ft²
PT-FLHO-HW-3CP	16.22"	13.54"	21.61"	17"	16.34"	17"	3.82"	1.7 ft²

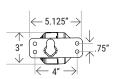


*MOUNTING OPTION (SOLD SEPARATELY)



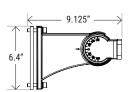
SF-AL2 Slipfitter

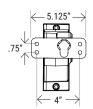






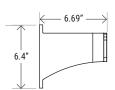
SPM-AL2 Adjustable Mount For Square/Round Pole

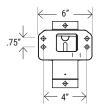






SAM-AL2 Straight Arm Mount for Square Pole

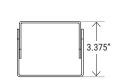


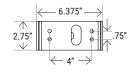


www.portorlighting.com



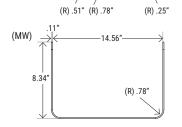
TM-AL2 Trunnion Mount

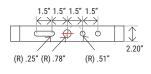






UB-FLHO-HW UB-FLHO-MW U-Bracket Mount (HW) 9.05" (R) .78" 1.95" 1.95" 1.95" 1.95"





PHOTOCELL OPTION



PC Photocell (120V-277V)



PC-HV Photocell (480V)