

CONSTRUCTION

ELECTRICAL

PHOTOCELL

LISTING

WARRANTY

OPTICAL SYSTEM

ENERGY SAVINGS

versatile for various different application.

uses long lasting, high-efficient LED packages.

distribution through precision formed lens optics.

With integrated photocell, ON/OFF features standard.

UL Listed, DLC Premium Listed, FCC, RoHS, CE, IP65 rated.

IP65

requires less maintenance and operation cost.

5 year Limited Warranty, Rated for 50,000 hours.

PT-FLHO SERIES

High Output Floodlight with CCT and Wattage Selector

Catalog Number:	Project Name:	Note:	Date:	Туре:
-----------------	---------------	-------	-------	-------

The FLHO - High Output flood light series combines energy efficiency and advance optical control. The slim profile delivers enhanced lighting performance. Robust housing can withstand harsh outdoor environments.

Available with knuckle mount or a u-bracket mount for convenient mounting option. Ideal use for facades, outdoor, signage, shopping centers, industrial areas and other outdoor places with spot lighting is needed.

Die-cast aluminum housing with excellent heat management equipped for long lasting durability. Weather-proof gasketed that is IP65 rated. Small slim profile make it

Luminaire is built with the highest guality driver that is Universal Voltage (120-277V),

Clear tempered glass lens is designed to reduce glace and improve overall light-

Over 50% energy savings than traditionally fluorescent fixtures, low heat productions

PART #	WATTAGE	DELIVERED LUMENS	EFFICACY	
	205W	32,906	169 lm/W	
PT-FLHO-MW	225W	36,028	169 lm/W	
	255W	39,869	160 lm/W	
PT-FLHO-HW	270W	43,425	169 lm/W	
	300W	47,121 166 lm		
	330W	52,144	164 lm/W	

Based on IES test results @ 4000K. Actual lumens may vary.

TECHNICAL SPECIFICATION

CRI	70+		
DIMMABLE	0-10V dimming		
VOLTAGE	120V-277V, 50/60 Hz / 277-480V		
SURGE PROTECTION (Optional)	L/N-PE: 10KV		
BEAM ANGLE	140° x 120°		
POWER FACTOR	>0.9		
THD	≤20%		
WORKING TEMPERATURE	-40°F - +113°F		
OPERATING HUMIDITY	20%-90% RH		
IP RATING	IP65 Wet Location		
WARRANTY	5 year limited		

ORDERING SAMPLE:	-		-	-	
Series	Wattage	CCT	Voltage	Mounting	Photocell
PT-FLHO High Output Flood Light	MW (205W/225W/255W) HW (270W/300W/330W)	3CP (3000K/4000K/5000K)	blank (120-277V) HV (277-480V)	SF-AL2 SPM-AL2 SAM-AL2 TM-AL2 UB-FLH0-MW UB-FLH0-HW	PC

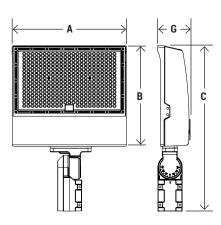


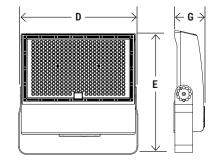


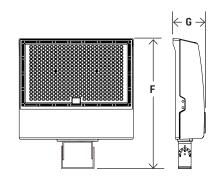
PT-FLHO SERIES

High Output Floodlight with CCT and Wattage Selector Note: Date: Type: Catalog Number: Project Name:

DIMENSION







Slipfitter Mount

A

13.94"

16.22"

SPM-AL2

Adjustable Mount for Square/ Round Pole

U-Bracket Mount

D

14.57"

17"

Yoke Mount

EPA

1.4 ft²

1.7 ft²

G

3.7"

3.82"

QTY/CARTON



CATALOG NUMBER

PT-FLHO-MW-3CP

PT-FLHO-HW-3CP

MOUNTING OPTIONS

SF-AL2

Slipfitter Mount

С

20.63"

21.61"

SAM-AL2

Straight Arm Mount for Square Pole

В

12.6"

13.54"



TM-AL2 Trunnion Mount



F

18.15"

17"

Е

14.96"

16.34"

UB-FLHO-MW UB-FLHO-HW U-Bracket Mount

PHOTOCELL (PC Receptacle installation needed)



PC Photocell





www.portorlighting.com