

2'/ 3' / 4' Twin Lens Linear High Bay with CCT & Wattage Selector



### CONSTRUCTION

Galvanized cold-rolled steel housing. Post painted with an environment-friendly white powder coated finish.

### **OPTICS**

85° x 85° PC matte lens designed to reduce glare and improve light distribution through precision lens optics.

### ELECTRICAL

Luminaire is built with the highest quality dri ver that is Universal Voltage (120 V-27V), Long life, high-efficacy, micro-power LEDs. Continuous dimming (0-10 V) comes standa rd. Built-in 6KV surge protection.

### MOUNTING

Comes standard with V-Hooks.

### CONTROLS

Options available for plug & play occupancy sensors with daylight harvesting function, TEELIO Bluetooth lighting controls, and Lutron AWN.

### LISTING

UL Listed, DLC Premium,

### WARRANTY

5 Years Limited Warranty

### LIFESPAN

L70 Rated for 100,000 hours.





## 2 11110

TECHNICAL SPECIFICATION	
ССТ	4000K/5000K
CRI	80
DIMMING	0-10V dimmable
VOLTAGE	120V-277V, 50/60 Hz
POWER FREQUENCY	50/60 Hz
POWER FACTOR	0.9
CURRENT	1.54 - 3.33A
THD	10%
WORKING TEMP	-4°F ~ 122°F
IP RATING	Suitable for damp locations
185	S-Q3QZQM
DLC PRODUCT ID 270	S-P6NDRZ
400	S-7WQ34P

<u>2</u> ′	PT-LHTL-185-2C3P		<u>3</u> ′	PT-LHTL-270-2C3P		<u>4</u> ′	PT-LHTL-400-2C3P	
WATTAGE	DELIVERED LUMENS	EFFICACY	WATTAGE	DELIVERED LUMENS	EFFICACY	WATTAGE	DELIVERED LUMENS	EFFICACY
135W	20,754 @ 4000K	162 lm/W	200W	30,139 @ 4000K	157 lm/W	— 270W	40,430 @ 4000K	157 lm/W
13344	21,279 @ 5000K	164 lm/W	2007	30,842 @ 5000K	159 lm/W	27077	41,708 @ 5000K	159 lm/W
45514	23,474 @ 4000K	159 lm/W		34,119 @ 4000K	154 lm/W	340W	49,582 @ 4000K	152 lm/W
155W	23,998 @ 5000K	160 lm/W	230W	34,838 @ 5000K	155 lm/W	340W	50,979 @ 5000K	153 lm/W
40514	27,510 @ 4000K	155 lm/W		38,983 @ 4000K	150 lm/W		57,287 @ 4000K	147 lm/W
185W	28,066 @ 5000K	154 lm/W	270W	39,622 @ 5000K	150 lm/W	400W	58,668 @ 5000K	147 lm/W

VERSION 2/21/2025

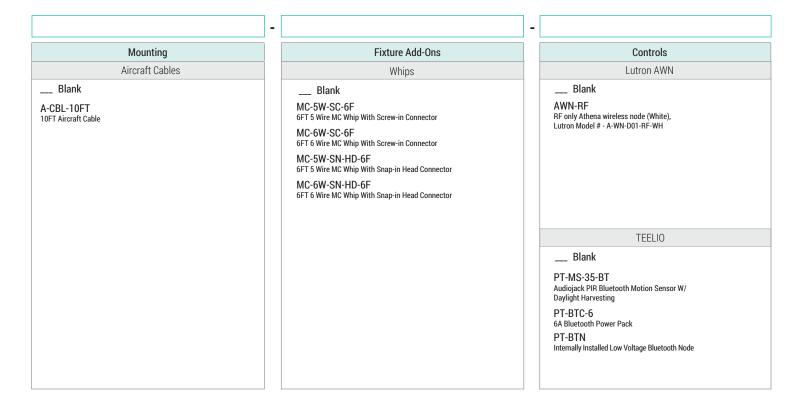


2'/ 3' / 4' Twin Lens Linear High Bay with CCT & Wattage Selector

Catalog Number:	Project Name:	Note:	Date:	Туре:

### ORDERING SAMPLE: PT-LHTL-185-2C3P-EMG-25W-UNI-35-PR-A-CBL-10FT

PT-LHTL	-	- 2C3P	-		-	-		
Fixture				Accessories/Options (Sold separately)				
Series	Wattage	CCT		EM Battery	Transformers	Analog Sensors		
PT-LHTL	185 (135W/155W/185W) 270 (200W/230W/270W) 400 (270W/340W/400W)	2C3P (4000K/5000K) 2C3P (4000K/5000K) 2C3P (4000K/5000K)		Blank *PT-EMG-25W 25W AC Emergency Battery Pack PT-EMA-32W 32W AC Emergency Battery Pack	Blank PT-SDT-325 325 VA Step Down Transformer (For PT-LHTL-185-2C3P)	Blank PT-UNI-35-PR Audiojack PIR Motion Sensor W/ Daylight Harversting		
				*Only compatible with PT-LHTL-185/400-2C3P				



2/4





2'/ 3' / 4' Twin Lens Linear High Bay with CCT & Wattage Selector

Catalog Number: Project Name: Note: Date: Type:	Catalog Number:	Project Name:	Note:	Date:	Туре:

### **EM BATTERY OPTION**



PT-EMG-25W / PT-EMA-32W AC Emergency Battery Pack



PT-SDT-325 325 VA Step Down Transformer (For PT-LHTL-185-2C3P)

OTHER

ANALOG SENSOR



PT-UNI-35-PR Dimmable PIR Motion Sensor with Daylight Harvesting MSS-RC-100 Sensor Remote Control

### MOUNTING OPTIONS



A-CBL-10FT 10FT Aircraft Cable



MC-5W-SC-6F / MC-6W-SC-6F(Screw-in) MC-5W-SN-HD-6F / MC-6W-SN-HD-6F(Snap-in) 6FT 5 Wire MC Whip / 6FT 6 Wire MC Whip

**COMPATIBLE CONTROLS** 

### CLUTRON



AWN-RF RF only Athena wireless node (White), Lutron Model # - A-WN-D01-RF-WH





PT-MS-35-BT Audiojack PIR Bluetooth Motion Sensor W/Daylight Harvesting



PT-BTC-6 6A Bluetooth Power Pack



PT-BTN Internally Installed Low Voltage Node

VERSION 2/21/2025

3/4



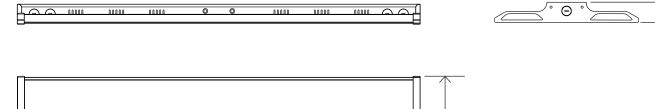


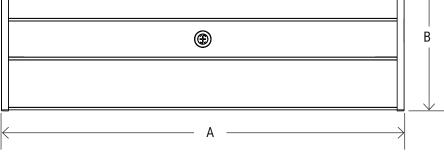
<u></u>

2'/ 3' / 4' Twin Lens Linear High Bay with CCT & Wattage Selector

Catalog Number:	Project Name:	Note:	Date:	Туре:
-----------------	---------------	-------	-------	-------

DIMENSION






Model No.	<b>A</b> LENGTH	<b>B</b> WIDTH	<b>C</b> HEIGHT
PT-LHTL-185-2C3P	22.8″		
PT-LHTL-270-2C3P	31.1"	10.2"	1.8"
PT-LHTL-400-2C3P	44.1"		

185			QTY/CARTON
Net Weight:	9.2	lbs	_
Gross Weight:	11.1	lbs	1
270			
Net Weight:	10.4	lbs	PIECES
Gross Weight:	12.4	lbs	

400		
Net Weight:	13	lbs
Gross Weight:	15.5	lbs



VERSION 2/21/2025

